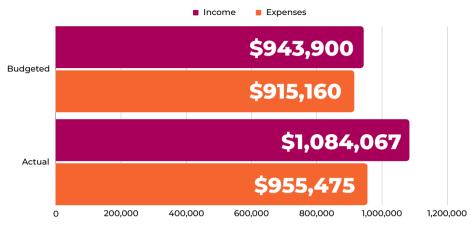


2023 ANNUAL REPORT

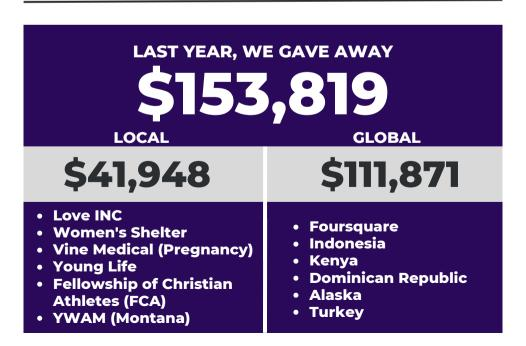
redhills.church

2023

INCOME/EXPENSE REPORT



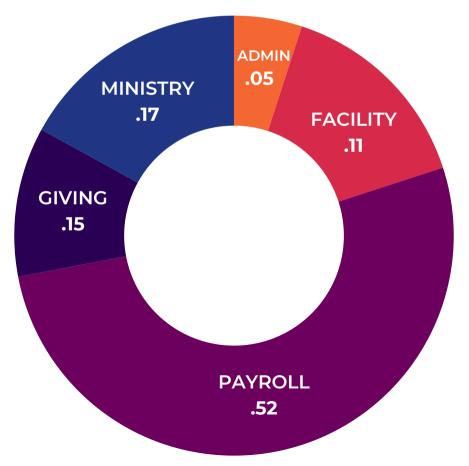
+\$128,592 TOTAL INCOME/EXPENSE





PROJECTED EXPENSES

FOR EVERY \$1 WE RECEIVE, WE SPEND ...



CHURCH ENGAGEMENT 1,175+ CHURCH FAMILY IN COMMUNITY **AVERAGE** 681 AVERAGE WEEKLY ATTENDANCE **IN-PERSON & ONLINE GATHERINGS 106** FIRST-TIME GIVERS +10% IN-PERSON ATTENDANCE AVERAGE 120 KIDS & YOUTH **148** NEW KIDS CHECK-INS ATTENDANCE **26** DECISIONS FOR JESUS **37** WATER BAPTISMS 357 JOINED A GROUP 287 SERVED ON A DREAM TEAM FOR THE CITY

1,155 MEALS PROVIDED

42 HAIRCUTS PROVIDED